





**TECHNOLOGY** 

**FOOTWEAR** 

**MUSIC** 

**SPORT** 

**STATIONERY** 











# The School Locker is proud to be working in partnership with Faith Lutheran College

Our goal is to provide great shopping experiences for families and our retail stores are inspired by a simple idea – one store with everything you need for school.

### Faith Lutheran College uniforms are only available from the on campus uniform store.

Your campus store is open Monday, Wednesday and Friday from 7:45am to 10:15am. You can also shop on the first Saturday of the month from 8:30am to 11:00am.

#### **Everything else you need for school in one store.**

Visit The School Locker Loganholme and discover a convenient, one-stop shop for school footwear, stationery, technology musical instruments and sports equipment.

Mac1 Service is also open in-store and provides friendly advice and Apple authorised service and repairs for all Apple devices.

#### The School Locker Loganholme Store

3878 Pacific Highway Loganholme Qld

Phone 3440 9701

Mon - Fri 8:30am - 5:00pm Sat 9:00am - 3:00pm

Shop online anytime at theschoollocker.com.au

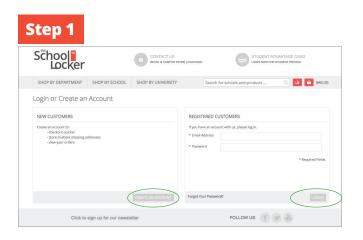
**Join The School Locker Student Advantage Program to generate revenue for your school** with every purchase you make in any of our stores. Visit The School Locker Loganholme or set up your membership online at **theschoollocker.com.au/customer/account/** 





## Quick guide to setting up your Student Advantage Membership online.

### Get started by visiting theschoollocker.com.au/customer/account/

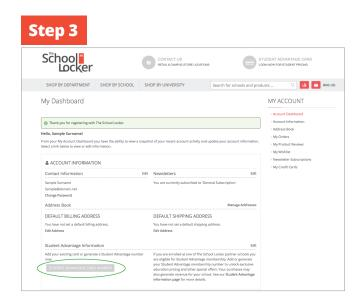


#### Are you a new customer?

Click CREATE AN ACCOUNT and go to Step 2.

### Do you have an account but need to set up your Student Advantage Membership?

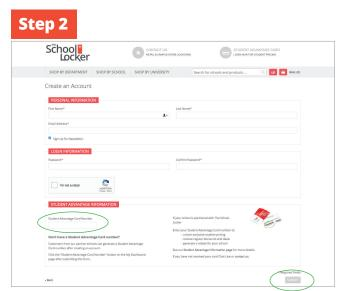
**Login** to your account using the *Registered Customers* form Refer to **Step 3** instructions.



You will be re-directed to the My Dashboard page.

Click on the **STUDENT ADVANTAGE CARD NUMBER** button.

You will be re-directed to the Edit Account Information page.

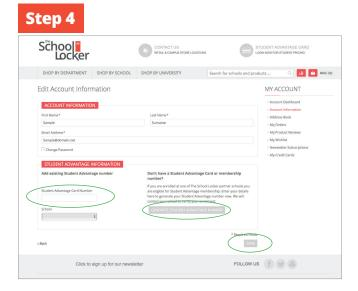


Complete the Create an Account form.

*If you DO have a Student Advantage number* provided by your school (via email or on a Student Advantage Card) enter it in the *Student Advantage Card Number* field and click **SUBMIT**.

That's it, you're finished. This will immediately assign your Student Advantage Number to your account so you see Student Advantage Pricing when you login.

*If you DON'T have a Student Advantage Number*, skip the *Student Advantage Information* section and click **SUBMIT**.



*If you DO have a Student Advantage Number* enter it in the Student Advantage Card Number field and press SAVE.

*If you DON'T have a Student Advantage Number* click on GENERATE STUDENT ADVANTAGE NUMBER button.

A pop-up window will appear. Complete your details including Parent/Guardian Name, Email Address, Student Name, School and Year Level. Click **SUBMIT**.

This will immediately assign your Student Advantage Number to your account. Click **SAVE** and you will see Student Advantage Pricing each time you login.