

FUNFEST 2016

Saturday, 21 May 10:00am until 7:30pm

Faith Lutheran College, Redlands

Link Road, Victoria Point

#4

P & FA FUNFEST MEETING

7:00pm Tuesday, 3 May, Link Road Campus

All parents and friends welcome to attend this meeting.

We look forward to seeing you.

Rides

Scrambler
Hurricane
Dodgems
Disco Dance (Dominator)
ABC Fun Factory
Gladiator Duel
Mechanical Surfboard
Mega Chairs
Super Slide
Laser Tag x20
Cup N Saucer
Trackless Train
Rockwall
Jungle Safari Castle



Can you help the Sweet Stall?

The Sweet stall needs blocks of homebrand milk chocolate, lollies, crunchy and cherry ripe bars to make rocky road for this year's Sweet Stall. Plus lots of yummy bags of sweets.


Armbands

prices stay the same

@ \$35 each

for all day rides if pre-purchased
\$40 if purchased on the day
10:00am to 6:30pm

On sale
Junior School Office
NOW!



Check out which stall your class is covering.

It is never too early to book your volunteer time.

Early birds get the best spots.

There are volunteer relief staff for those who are on roster while their child is performing.

This is fun for everyone

Have a go at Juggling, Hula Hooping, flower sticks, Poi and more in this 'Circus Workshop' with El Circo.

Sponsored by
Nissan Cleveland



Please remember:
Drinking alcohol on the oval
is prohibited.

Sponsored by



Faith P&FA Major Corporate Sponsors 2016

AFS Australian
FRAMING SOLUTIONS
Specialists in light weight prefabricated steel frames,
trusses and flooring systems
1300 722 492
www.framingsolutions.com.au
STRONG | LIGHT | DURABLE

RBRT FRAMING THE FUTURE
Roof & Floor Trusses
Pre-Nail Frames
Timber
2226 9677
30 Jardine Drive, Redland Bay
www.rbtrt.com.au
Service, Reliability & Quality
Proudly serving the Redlands for 26 years

FRUITION
TUITION
Cleveland - 1300 884 846

Solahart
ENERGY Free FROM THE SUN
For a 'Free In Home Solar Assessment' contact
Solahart Capalaba
P. 3390 1590 E: sales@solahart.com.au
Unit 4/6 Hook St, Capalaba
www.solahart.com.au

ROAM'IN PIZZA
PH 1300 433 341
WWW.ROAMINPIZZA.COM.AU
Wholly Delivered

Your local specialists in catering for
birthday parties, business meetings,
weddings and events
Based in the Redlands we also travel
to the islands and beyond!
PRIVATE CHEFS
CATERERS
p. 0417 114 344
e. info@privateschefsbrisbane.com.au
w. privateschefsbrisbane.com.au
Like us on Facebook

Noah's Thoroughbred Racing Pigs will be at Funfest Thanks to



Race 1



Race 2



Race 3



Race 4



Race 5



Race 6



Inside the SPAH

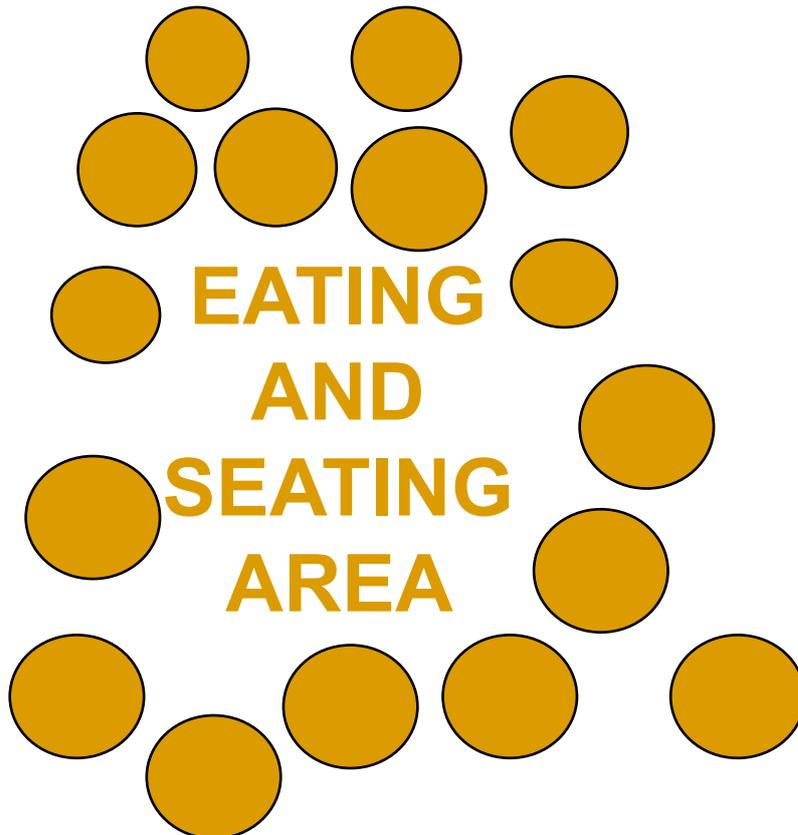


Colour Sand Activity

Jamberry Nails
Kate Werninghaus

Stampin'Up
Jocie Travers-Jones

CAKE STALL SWEET STALL



CAFE & COFFEE

ENTRY

STAGE PERFORMANCES

Performances on Main Stage

This is only a guide and will be confirmed closer to Funfest

10:15am-10:20am	Prep G
10:20am-10:25am	Prep N
10:25am-10:35am	Official Opening
10:35am-10:40am	Prep W
10:40am-10:50am	Year 1
10:50am-11:00am	Year 2
11:00am-11:10am	Kindy
11:10am-11:20am	Year 3
11:20am-11:30am	Year 4
11:30am-11:45am	Year 5 & 6

Afternoon sessions to be confirmed

Faith Kindy kids are coming to perform at Funfest



The Café needs...single serves of: scones, slices – all sorts, muffins and cakes (These can be a whole cake we can cut up or Patty Cakes). Please list ingredients on the containers. And can you please clearly mark 'for the Café'.

We are filling rosters for Junior, Senior and Middle School stalls. It is always a really fun day where our whole community gets involved!

Middle School is responsible for running the Sideshow Alley this year. This will involve all four Houses. The activities that will be part of Sideshow Alley this year are:

'Treasure Hunt', 'Go Fish', 'Lucky Dip', 'Balls in a Hoop', 'Knock a Block', 'Putt Putt' and 'Dunking Machine'.

All of the stalls will be run from 10am – 3pm. Each student in the Middle School has been asked to give one hour to running their stalls.

If any parents are available and are willing to help out on these stalls, would you please email tony.longmire@fclr.qld.edu.au

Senior School is responsible for running a number of stalls this year that will require the involvement of both parents and students from across Year 10-12. These stalls are:-

- Soft Drinks;
- Facepainting;
- Coffee machine - Cafe; and
- Hot chips.

Each student in the Senior School will be asked to give one hour on a stall at Funfest. We also need parent helpers for each session.

Any parents who are available to help anytime between 10am–7pm please email johanna.clarke@fclr.qld.edu.au

FUNFEST 2016 - ARMBAND PRE-ORDER FORM

Payment enclosed: CASH CHEQUE (made payable to Faith Lutheran College, Redlands P&FA) CREDIT
Please circle above your preferred payment method

Card Holder's Name _____ Visa Bankcard Mastercard

Credit Card Number: _____ / _____ / _____ / _____ Expiry Date: ____ / ____

No. of Armbands @ \$35.00 (if pre-purchased) _____ for all day rides (\$40 if purchased on the day)
rides will operate from 10.00am to 6.30pm

Amount: _____ Cardholder's Signature _____

Name and class of student/s: _____

**PLEASE RETURN TO THE JUNIOR SCHOOL OFFICE FOR PROCESSING BY WEDNESDAY, 18 MAY.
RECEIPTS WILL THEN BE SENT HOME VIA THE CLASS BASKET ONCE PROCESSED.
ARMBANDS WILL BE DISTRIBUTED FROM THE TICKET BOOTH AT FUNFEST**

Visit the Solahart Stand

Book a Free in Home Solar Assessment
and go in the Draw to win

a Samsung Galaxy Tab3 lite!

Don't forget, for every sale, Solahart donate
\$100 to the Faith P & FA.



Don't forget to fill and return the lunch bags
with lots of goodies. Anything that would
be nice for a child to receive as a lucky bag.
These can be returned to either the Junior,
Middle or Senior School Offices. Larger
prizes can also be dropped off at all offices.

WANTED!

LOOKING FOR



**Blocks of Chocolate and
Bottles of Soft Drink
for the Lob-a-choc and
Soft drink stall.
Any size or shape
Please drop at Junior School Office**

Ready....SetBAKE !

6W and Prep N are looking forward to selling your baked treats at this year's cake stall.

Why not start planning what you would like to bake now?

Stuck for ideas, here's a few to get you started!

Large Cakes, Cupcakes, Muffins and Slices, Fudge and Brownies, Biscuits, Homemade Bread or Jams and Pickles.

We welcome anything scrumptious.

Cake trays and bags are available from the Junior School office now until Thursday, 19 May.

ALL YOU NEED TO DO IS FILL IN THE ORDER FORM BELOW AND RETURN IT TO THE OFFICE OR EMAIL YOUR ORDERS THROUGH TO ME AT THE ADDRESS BELOW.

WE WILL DELIVER THE TRAYS AND BAGS TO YOUR CHILD'S CLASSROOM.

All your delicious baked goodies can be delivered to the Junior School Office from Thursday, 19 May or EARLY on the morning of Funfest direct to the stall.

Please remember to attach a list of ingredients.

A BIG thank you in advance to all the bakers out there, we appreciate your hard work.

Please Note: For health and safety reasons, we require that you use the trays supplied by the school (ie: not meat trays) and avoid using fresh cream as we cannot refrigerate items.

TRAY and BAG ORDER FORM

Name: _____ Child's Class: _____

I will require : _____ (quantity) SMALL TRAYS and BAGS – suitable for small biscuits, bite-size muffins, sweet items such as coconut ice and fudge varieties.

_____ (quantity) MEDIUM TRAYS and BAGS – suitable for larger biscuits, slices, cupcakes and muffins.

_____ (quantity) LARGE TRAYS and BAGS – suitable for cakes and bread.

The bags are intended to fit over the trays to protect your baked goods.

Please tape the bag down and stick the ingredients label on the top.

If you would prefer to use the smaller sweet bags, without the trays, for sweets, ginger bread men, biscuits or individual cupcakes just let us know.

Pot-Plants

We are requesting donations of established pot-plants from you, your neighbours, family and friends. The plants will be given a bit of fertiliser, watered and kept happy until the day of FunFest. Please drop into the College now.

If you need plant pots, please pick them up from the Junior School Office.

Are you able to donate bags of:



- Snakes
- Bananas
- Mixed Lollies
- Musk Sticks
- Raspberries
- Strawberries and Cream
- Homebrand blocks of choc (for melting and dipping sweets)
- Lolly Kebabs

If you could drop them off at the Junior School office that would be great. Please mark on the bag 'Sweet Stall'. Also if you are a great sweet maker, we just can't get enough fudge, toffees, coconut ice, toffee apples, marshmallows and anything else that can be made for the Sweet Stall. If anyone has a yummy, easy recipe please email it to me so I can copy it and put on the next note to go home.


Let's make this year the best Sweet Stall ever!

Carol Boulton
0416 209 540 boulton@internode.on.net

THANK YOU TO
D'Aquino
GROUP OF COMPANIES
Established 1946



HENRY COUGHLIN PHOTOGRAPHY



**Trash & Treasure
and Books
needed!**

Contact the Junior School Office for drop off and pick up details (No clothing please.)

Please give items in good condition.

If you can support Funfest in any way please email
catherine.williams@flcr.qld.edu.au
Ask your class parent or teacher how you can help.
Don't miss the fun!



Creative Plants Competition

Grow your own plants for Funfest!

Allow 3-4 weeks for your plants to grow!

Win prize 1

Entry Fee: \$2

Submit your creation and entry fee to the Plant Stall at Funfest by 11.00am

Materials required:

Eggs	Egg Carton
Seeds	Cotton Wool
Water	Decorations

1. Wash out the egg shells and sit them in the egg box to keep them steady
2. Draw on some crazy faces, using the goggly eyes if you've got some. You could do funny faces if you want
3. Put some cotton wool inside the shells and dampen them with some water.
4. Sprinkle cress or herb seeds all over the cotton wool – good coverage will give you a full head of hair.
5. Pop them on a windowsill and wait for the hair to sprout. It'll only take a couple of days.
6. Add a little bit of water if the cotton wool dries out, but not too much.

Eggheads with Hair!



Hedgehog Sock Plant!



Materials required:

Socks	Potting Mix
Seeds	Beads
Plate	Water

1. Gather those unmatched socks in your drawers!
2. Fill the socks with garden soil and seed mix
3. Tie the socks up and cut off the excess material
4. Decorate your planter, you can use beads for eyes and the nose and pin them in
5. Place the sock plant on a plate in a sunny spot
6. Keep your hedgehog wet and enjoy watching it grow

Thank you to



2016 Funfest Who's Who in the Zoo

LAST UPDATED: 15 April 2016

Check out these stall allocations. Where can you help? Contact your Class Parent or Teacher.

Please email me if you see anything below is incorrect.

events@faithlutheran.qld.edu.au

Site and Stall Coordinator		Tim Keeler	—
Promotion Coordinator		Catherine Williams	—
Entertainment Coordinator		Vicki Gadsdon / MC - Eloise B, Greg Tagney	—
Prep Stage Entertainment		Jacinta Altmann	
Trade Stall Coordinator		Catherine Williams/Tim Keeler	—
Facilities and Services Coordinator		Tim Keeler	—
Security Coordinator		Brad Given/Graham Hedges/Nathan Vaughan	—
Purchasing		Sherryn Filip	—
First Aid		St John's Ambulance	—
Games Face Painting	Coordinator	T Longmire, Ben Rosenblatt	SS students
Lucky Dip	Coordinator	Teresa Simmonds, Brittany Turnbull, Ben Parham, Helena Lambert	MS Houses
Glow Sticks	Coordinator	Maree Hill	3N
Fishing	Coordinator	T Simmonds, B Turnbull, B Parham, H Lambert	MS Houses
Lob a Choc & Lob a Drink	Coordinator	Melissa Rigby (Anna Barclay)	1W
Treasure Hunt	Coordinator	T Simmonds, B Turnbull, P Hafner, H Lambert	MS Houses
Balls in a Bucket	Coordinator	T Simmonds, B Turnbull, B Parham, H Lambert	MS Houses
Putt Putt	Coordinator	T Simmonds, B Turnbull, B Parham, H Lambert	MS Houses
Knock a Block	Coordinator	T Simmonds, B Turnbull, B Parham, H Lambert	MS Houses
Dunking machine	Coordinator	T Simmonds, B Turnbull, B Parham, H Lambert	MS Houses
Colour Sand activity/Photo Booth	Coordinator	Alana Thirkettle	2W
Animal Farm	Coordinator	Sasha Eberhard	Prep W
Rides - Ticket Sales	Coordinator	Jackie Hamilton	4G
Drinks - Café & Coffee	Coordinator	Alison Helmrich, Prue Gardiner (June Reil, Megan Symons)	6N + 2G + MS/SS
Soft Drinks	Coordinator	Rick Hodgson	SS Coochie
Drinks Licensed Area	Coordinator	Eloise Beveridge/Deb Osland	—
Food - Fairy Floss	Coordinator	Tenneal Sinn	1N
Food - Churros	Coordinator	Kerry Richards	2N
Food - Hamburgers	Coordinator	Julie Koplick, Clare Powell, Eve Eksteen	5G + 5N + 3G
Food - Tuckshop	Coordinator	Nicole West (and Rose Daddow)	1G
Food - Hot Chips	Coordinator	Joshua Schmidt	SS Russell
Food - Krispy Kreme Donuts	Coordinator	Greg Tagney	JS Student Council
Food - South African Stall	Coordinator	Pixie Mann	Senior School Parents
Snow Cones	Coordinator	Tara Young (Julie Jones)	3W
Food - Pizza	Coordinator	Kate Harris	6G
Food - Cakes	Coordinator	Diane Kruger, Natasha Wright-Martin	6W, Prep N
Community Groups	Coordinator	Tim Keeler/Catherine Williams	—
Entertainment - Fireworks	Coordinator	Tim Keeler/Catherine Williams	—
College Information	Coordinator	Susanne Manthey	—
Sales - Auction	Coordinator	Catherine Williams	—
Sales - Plants or Flowers	Coordinator	Natalie Morrisby	Prep G
Sales - Showbags	Coordinator	Jacqui Taylor	4N
Sales - Sweets	Coordinator	Carol Boultsbee	5W
Sales - Trash/Treasure /Books	Site & Stalls Coordinator	Ross Bird, Kate Harris	4W

Sweet Recipes

The Sweet Stall this year would love to have lots of home baked sweets. Here are a few tested and successful recipes for those that would love to help. Homemade sweets make our Sweet Stall a success. Please bring to the front office on Friday afternoon or Saturday morning of Funfest. All homemade goods must have an ingredients tag. Sweet trays are available from Junior School office.

Fudge

125g unsalted butter

2 Tbsp golden syrup

1 can condensed milk

1 cup brown sugar

75g – 100g dark chocolate (to taste - less makes 'milk' chocolate fudge, more makes 'dark' chocolate fudge)

1. Melt butter in saucepan

2. Add golden syrup, condensed milk and sugar

3. Stir over a low heat until simmering.

4. Simmer gently 15 mins – stir frequently.

5. Remove from heat and allow to cool a little

6. Add chocolate in batches and stir in

7. Beat until combined and smooth.

8. Set in a baking paper-lined slice tray for ease of removal; allow to cool completely before turning out and slicing.

Coconut Ice

Ingredients

2 egg whites

2 cups (315g) icing sugar

1 cup (90g) dessicated coconut

1/2 teaspoon vanilla

250g coha (kremelta)

few drops red food colouring

Preparation method

1. Beat the egg whites a little - just to combine - and then mix in the sugar coconut and vanilla.
2. Melt the coha over a low heat and stir into the other ingredients.

Toffee

3 Cups Caster Sugar

1 Cup water

2 teaspoon white vinegar

Sprinkles

12 x mini patty cakes

Combine ingredients in med saucepan

Stir over medium heat till sugar dissolved

Bring to boil and do not stir for 15 min (mix will start to darken). Pour into cases.

Wait 2 minutes then decorate with sprinkles.